CALLIGRAPHY & ILLUMINATED MANUSCRIPTS 6-Week Course

Fridays: 3 March – 7 April 2023

Benefits of doing Calligraphy:

Aside from being a beautiful form of art and writing, Calligraphy is an excellent way to improve your fine motor skills. As we age our motor skills decrease, unless we keep our muscles toned. Fine motor skills are essential for all tasks that we use our hands for, and by learning a craft such as calligraphy we engage and exercise our hand muscles.

In this 6-week Course:

We will learn how to create beautiful manuscripts and other useful written items by using traditional as well as modern calligraphy. We explore inking, illumination and decorative features on manuscripts, as well as how to use ink, pens and paper successfully in calligraphic crafts.

This is a continuation of our previous 6-week Calligraphy courses. We learn the techniques of beautiful hand-written scripts by incorporating them into day-to-day functional objects with decorative additions and embellishents.

What you will need for these classes:

- A Calligraphy pen with a broad flexible nib
- A Dip Pen with a flexible, pointed nib or a FIRM Brush Pen Photos of suitable pens are included in the resources on the next page
- Paper that is smooth and bleed-proof, strong and non-absorbent. (Premium photocopy paper is fine for practicing)
- Optional: Graph paper, lined paper, or pencil and ruler to rule guidelines onto your chosen paper
- Sharp HB pencil and eraser
- Coloured inks or watercolour paints and fine synthetic watercolour brushes; gold marker pen (optional)
- Indian/permanent ink for a dip-pen. Information about ink can be found here: https://www.jacksonsart.com/blog/2021/11/22/a-guide-to-inks/

Resources (following pages):

- 1. Recommended Calligraphy Pens (Fig. 1) & Nibs (Fig. 2)
- 2. Glossary of Terms
- 3. Inspirational and Resource Photos
- 4. Hands (Typeface Options)

What we will be covering during the 6-week programme:

Week 1 – Fri. 3 March.: Different Types of Calligraphy Pens, surfaces & hands; Strokes and Pressure; Layout

Week 2 – Fri. 10 March: *Brush Techniques, Modern Hand and Freestyle Lettering continued* Week 3 – Fri. 17 March: *Illuminating Manuscripts with Celtic Designs and Animal Patterns*

Week 4 – Fri. 24 March: Exploring Versals and Versal decorations Week 5 – Fri. 31 March: Illumination, Gold Leaf, Gold Pens and Inking

Week 6 – Fri. 7 April: Illumination Continued



Resources:

1. Recommended Calligraphy Pens and Nibs:




Fig. 1: Calligraphy Pens with Broad Flexible Nibs



Fig. 2: Dip Pens with flexible, pointed nibs & FIRM Brush Pen

Close-up view

2. Glossary of Terms:

Calligraphy: The art of fine writing

Flourish: Decoration of letters, usually by the addition of sweeping strokes

Illumination: Decoration of text of a manuscript (or letters or words) with gold, silver or coloured ink

Manuscript: A book or document in any kind of hand writing, as opposed to print Versal: A word drawn with an illuminated first letter or paragraph initial

Parts of the letters:

- Majuscules "capital" letters
- Minuscules "small" letters
- Ascenders parts of the letters above the main writing line: h, l, k, etc.
- Descenders parts of the letters below the main writing line: q, y, p, etc.
- Stroke any mark made with the pen
- Hairline the thinnest stroke made with the pen
- Serif small strokes added to the letters
- Counter the inside of a letter

Letter proportion and guide lines:

- Baseline the writing line
- X-height the height of the minuscules without ascenders or descenders
- Waist line the top of the x-height from the baseline
- Ascender line marks the top of the ascenders
- Descender line marks the bottom of the descenders




3. Inspirational and Resource Photos (page 1)





3. Inspirational and Resource Photos (page 2)







3. Inspirational and Resource Photos (page 3)





3. Inspirational and Resource Photos (page 3)






Foundational Hand

labcdefig hili kilm no p vZBBP1

Foundational Swash Italic Hand



ABCDEFG HIJEN O PORSTUNW XYZ 1234567890

Copperplate Hand



Modern Free Caroline Hand

Eastern Hand

Labedefsh which is fill mopg & color of is the line of the line of

a b c d e f

g h i j k Modern
Hand
Version

L M N O

R N N A III

N N O

R N N X Y Y

N N X Y Y

